

# Why opt

# for the MatriX:

- Plenty of choice in sizes and models; there is always a MatriX fire to suit your situation.
- With (optional) Symbio® ember bed lighting; for an even richer fire effect with an ember bed, even without the use of the flames,
- · High flames with realistic ceramic logs in a traditional camp-fire design.
- 5 adjustable burners; with 2 settings for an extra deep and intense effect,
- Adjustable heat output; from maximum 10 to minimum 4 kW.
- Available in various sizes and as a front, 2 and 3-sided version, Room divider or See-through model.

In other words: a modern gas fire in a classic "camp-fire" design to offer a solution for every imaginable situation.



Discover!

# MatriX | 450/500 |||









# **Specifications**

**Exterior dimensions WxHxD in mm** 690 x 927 x 502

## Fire display WxHxD in mm

522 x 500 x 308

#### System

Log Burner 2.0

#### Decoration

Log set

#### Back walls

Back wall smooth steel

#### Remote

Symax

## Power

6,8 kW

## Operating system

Mertik

## Energy label

Α

#### **Options (at a surcharge)** Symbio Module

Non-reflective glass Black glass back wall Adjustable feet Wall bracket

#### **DECORATION OPTIONS**

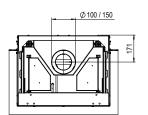


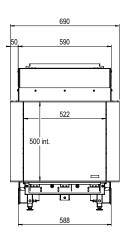
Symbio module

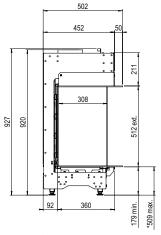
More product information?



Flue material 100/150







\*Incl. optional adjustable feet