

# Why opt

# for the MatriX:

- Plenty of choice in sizes and models; there is always a MatriX fire to suit your situation.
- With (optional) Symbio® ember bed lighting; for an even richer fire effect with an ember bed, even without the use of the flames,
- · High flames with realistic ceramic logs in a traditional camp-fire design.
- 5 adjustable burners; with 2 settings for an extra deep and intense effect,
- Adjustable heat output; from maximum 10 to minimum 4 kW.
- Available in various sizes and as a front, 2 and 3-sided version, Room divider or See-through model.

In other words: a modern gas fire in a classic "camp-fire" design to offer a solution for every imaginable situation.



Discover!

## MatriX | 800/650 |



### **DECORATION OPTIONS**



Symbio module

More product information?



Flue material 130/200







### **Specifications**

Exterior dimensions WxHxD in mm 943 x 1175 x 574

Fire display WxHxD in mm 800 x 650

System

Log Burner 2.0

Decoration

Log set

Back walls

Back wall smooth steel

Remote

ITC Remote

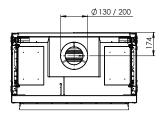
**Power** 


10,0 kW

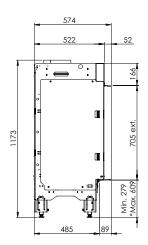
**Operating system** Honeywell

**Energy label** 

**Options (at a surcharge)** Symbio Module Non-reflective glass Black glass back wall Inset depth 30 mm Inset depth 100 mm Adjustable feet Wall bracket







\* Incl. optional adjustable feet